# Batch Sorbtion of Zn<sup>2+</sup> and Cd<sup>2+</sup> from Wastewater using "Kosovo" Clay as a Low Cost Adsorbent

Teuta Selimi<sup>1</sup>, Makfire Sadiku<sup>1</sup>, Melek Behluli<sup>2</sup>, Naim Hasani<sup>3</sup> and Avni Berisha<sup>1</sup>

<sup>1</sup>Department of Chemistry, Faculty of Natyrale Sciences, University of Prishtina, Kosovo <sup>2</sup>Faculty of Economics, University of Prishtina, Kosovo <sup>3</sup>Departament Hydrotecnics, Faculty of Engineering and Architecture, University of Prishtina, Kosovo makfire cadiku@uni.pr.odu

makfire.sadiku@uni-pr.edu

*Abstract*– Kosovo clay in its natural and treated form, obtained from Kamenica, state Kosovo was utilized as a low-cost adsorbent for  $Zn^{2+}$  and  $Cd^{2+}$  ions from solution. Experiments were carried out as a function of initial concentration of ions and contact time with clay while the amount of adsorbent was kept unchanged. From the results obtained, it was found that the removal of ions depends on concentration and contact time. In treatment with clay, the removal of metal ions from sample is high whereby the percentage of removal is more than 90 percent of the initial concentration. The efficiency of the untreated clay for the removal of heavy metal ions from solution is greater than that of clay treated with sulfuric acid. The adsorption isotherms could be fitted well by the Langmuir model. The *RL* value in the present investigation was less than one, indicating that the adsorption of the metal ion onto this clay is favorable.

*Keywords*- Natural Clay, Treated Clay, Adsorbtion, Zn<sup>2+</sup>, Cd<sup>2+</sup>, Equilibrium and Isotherm

# I. INTRODUCTION

The pollution by heavy metals currently it is becoming a big challenge and a concern for the water quality and also for the environment in general [1]. Some metal ions are toxic even if their concentration is very low, and their toxicity increases with accumulation in water and soils [2].

Traditional technologies for the removal of heavy metals from water and waste water include precipitation, ion exchange, adsorbtion, coagulation, electrolysis, extraction membrane separation and reverse osmosis [3]-[5].

Adsorbtion is now recognized as an effective and economic method for heavy metal waste water treatment. The adsorbtion process offers flexibility in design and operation and in many cases will produce high-quality treated effluent. Various substances, such as activated carbon, natural and synthetic zeolites, aluminosilicate (clay minerals) and ion exchange resins have been used as adsorbents for the removal of heavy metals from water and wastewater [6].

Clay has typical properties (larg surface area, high cation exchange capacity chemical and mechanical stability and a layered structure) that predispose them to be good adsorbents. Bentonite belongs to the group of clay minerals. A number of studies have shown their effectiveness for the removal of metal ions [7].

However, the sorbing properties of clays for heavy metal ions must be characterized in order to predict the behavior and removal of toxic heavy metals from industrial wastewaters is still remains a technological challenge [8]-[12].

Clay features are strongly dependent on the activation procedure. Acid treatment is expected to improve the specific surface area and porosity, unless the clay framework collapses, more particularly under severe activation conditions. Chemical changes after acid treatment for bentonite induce surface morphology modifications, resulting in significant differences in the substrate affinity for heavy metal ion, before and after treatment [13].

Adsorption isotherm is an empirical relationship used to predict how much solute can be adsorbed by activated carbon [14]. Adsorption isotherm is defined as a graphical representation showing the relationship between the amount adsorbed by a unit weight of adsorbent (e.g., activated carbon) and the amount of adsorbate remaining in a test medium at equilibrium, and it shows the distribution of adsorbable solute between the liquid and solid phases at various equilibrium concentrations [15]. The three wellknown isotherms are: a) Freundlich, b) Langmuir, and c) BET adsorption isotherm [14].

Then, the main objective of this paper was to investigate the data on the efficiency of native and acid activated bentonite in removing  $Cd^{2+}$  and  $Zn^{2+}$  ions from aqueous systems.

## **II. MATERIAL AND METHODS**

## A) Reagents and solutions

All the reagents used were of analytical grade and distilled de-ionized water was used in preparation of all solutions.

Solution of heavy metals, with different concentration was prepared by dissolving required quantity of their salts in the distilled demineralised water. The salts used are cadmium chloride and zinc chloride. Freshly prepared solution was used for each experiment.

## B) Preparation of acid-activated bentonite

Kamenica's (Kosovo) clay was obtained from Kamenica,Kosovo. The clay was dried and calcinated at 800 °C. After that the clay was treated with 1M sulphuric acid in water bath in relation 1g bentonite with 5ml acid. The composition was shaken for 1h. The acid treated clay was centrifuged, air dried and ground to fine powder (< 0.12 mesh.)

## C) Adsorption experiments

Adsorbtion tests were performed by batch experiments, under stirring at room temperature  $(20^{\circ}C)$ .

Each adsorption study was performed by adding 1g of the adsorbent to 5 ml of a given concentration of the adsorbate At the end of the given contact time, the solid and liquid phases were separated by centrifugation. The amount of  $Zn^{2+}$  and  $Cd^{2+}$  ions remaining in the solution was determined using the AAS-- Parkin Elmer 370A flame atomic absorbtion spectrometer. All measurements were carried out in air/acetylene flame.

Each experiment was repeated and the mean value was calculated in order to minimize errors. The uptake capacity of the clay for  $Zn^{2+}$  and  $Cd^{2+}$  ions was calculated from the mass balance equation given in Eq. (1).

$$qe = V[Co-Ce]/m \tag{1}$$

The percentage of  $Zn^{2+}$  and  $Cd^{2+}$  ions adsorbed was calculated from eq. (2).

% Adsorb. = 
$$[Co-Ce]/Co \times 100$$
 (2)

Where qe is the uptake capacity (mg/g), Co is the initial lead ion concentration (mg/l), Ce is the concentration of lead ion remaining in solution at equilibrium (mg/l), V is the volume of Zn<sup>2+</sup> and Cd<sup>2+</sup> ions solution used (liters) and m is the mass.

## **III. RESULTS AND DISCUSSION**

### A) Characterization of clay

The chemical composition of Kamenica's (Kosovo) clay obtained by classical method is shown in Table 1. It is observed that silica and alumina are the major constituents.

Composition	% by weight	
SiO <sub>2</sub>	45.75	
$Al_2O_3$	13.61	
K <sub>2</sub> O	8.01	
MgO	7.70	
Fe <sub>2</sub> O <sub>3</sub>	10.76	
CaO	4.84	
Na <sub>2</sub> O	4.43	

#### Table 1: Clay Composition

## B) Effect of initial metal ion concentration

The initial metal ion concentration is an important factor to be considered in adsorption studies, since the rate of adsorption of an adsorbent for a metal ion is dependent on the initial concentration of metal ion present in solution. The effect of initial of  $Zn^{2+}$  and  $Cd^{2+}$  ions concentration on adsorption by Kamenica (Kosovo) clay in its natural and treated form is presented in Fig. 1, Fig. 2, Fig. 3 and Fig. 4. respectively.

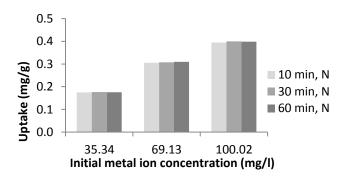


Fig. 1. Effect of initial Zn<sup>2+</sup> concentration on the adsorption (natural clay)

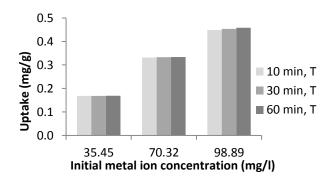


Fig. 2. Effect of initial Cd<sup>2+</sup> concentration on the adsorption (natural clay)

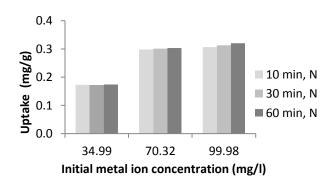


Fig. 3. Effect of initial Zn<sup>2+</sup> concentration on the adsorption (treated clay)

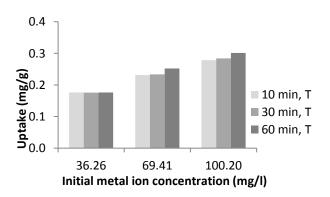


Fig. 4. Effect of initial Cd<sup>2+</sup>concentration on the adsorption (treated clay)

It is seen that the uptake capacity of the clay for this metal ion increased with increase in initial concentration of ions. This increase is simply due to the presence of more metal ions in solution available for sorption. This increase in concentration increased the driving force overcoming resistances to mass transfer between the adsorbent and adsorbate species which led to the increase in adsorption observed [16].

## C) Effect of time on adsorption

The effect of varying the sorption time is presented in Fig. 5 and Fig. 6 respectively.

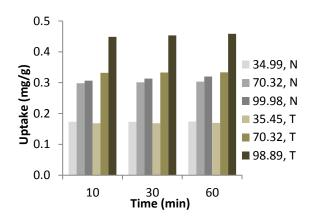


Fig. 5. Effect of contact time on the adsorption of  $Zn^{2\scriptscriptstyle +}$  on natural (N) and treated (T) clay

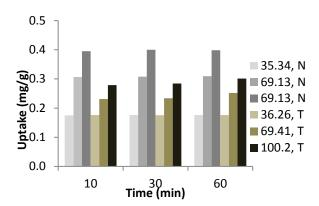


Fig. 6. Effect of contact time on the adsorption of  $Cd^{2\scriptscriptstyle +}$  on natural (N) and treated (T) clay

The adsorption rate was seen to increase rapidly at the initial stage, however, the equilibrium (maximum adsorption) was obtained in 60 minutes. The fast initial uptake is due to the availability of abundant active sites for sorption which became saturated with time [17].

## D) Equilibrium Isotherms

The Langmuir and Freundlich adsorption isotherms were applied to the data obtained on the effect of initial metal ion concentration. Each isotherm was assessed based on the closeness of the value of the regression coefficient ( $R^2$ ) to one. The closer the  $R^2$  value to 1 the more appropriate the isotherm [17].

Table 2: Equilibrium Parameters

Metal	Langmuir Isotherm			
ion	qm	b	$\mathbb{R}^2$	R <sub>L</sub>
Cd N	0.31	0.5	0.9876	0.0196
Cd T	0.41	0.94	0.9902	0.0105
Zn N	0.32	2.77	0.9998	0.0036
Zn T	0.87	0.16	0.976	0.0594
Metal	Freundlich Isotherm			
ion	n	Kf	$\mathbb{R}^2$	
Cd N	6.13	0.24	0.9893	
Cd T	7.08	0.17	0.9819	
Zn N	8.12	0.22	0.9729	
Zn T	1.5	0.13	0.9743	

## E) Langmuir Isotherm

This isotherm assumes that metal uptake occurs on a homogenous surface by monolayer adsorption without interactions between the active sites on the adsorbent or adsorbed metal ions [17]. The linearized form of the Langmuir isotherm is given in Eq. (3).

$$Ce/qe = Ce/qm + 1/qmb$$
(3)

Where Ce(mg/l) is the concentration of heavy metal ions in equilibrium, qe(mg/g) is the equilibrium uptake capacity, qm(mg/g) is the maximum adsorption capacity corresponding to a complete monolayer coverage and b(l/mg) is the Langmuir isotherm constant which quantitatively reflects the affinity between the adsorbent and the adsorbate. A linear plot of Ce/qe against Ce confirms the isotherm and is shown in Fig. 7 and Fig. 8.

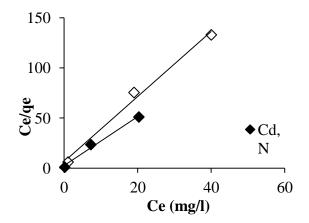


Fig. 7. Langmuir isotherm for adsorption of  $Zn^{2+}$  ions on natural (Zn,N) and treated (Zn, T) clay

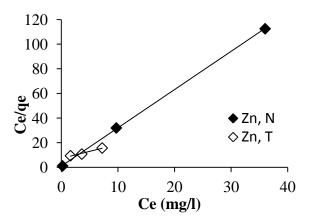


Fig. 8. Langmuir isotherm for adsorption of  $Cd^{2+}$  ions on natural (Cd,N) and treated (Cd, T) clay

The constants qm and b were calculated from the slope and intercept respectively. The Langmuir isotherm parameters are given in Table 2. A low value of *b* indicates a favourable adsorption process. The value of *b* obtained is low which implies that the sorption of  $Zn^{2+}$  and  $Cd^{2+}$  ions onto our clay is a favorable one. The essential features of Langmuir adsorption isotherm parameter can be used to predict the affinity between the sorbate and sorbent using a dimensionless constant called separation factor or equilibrium parameter ( $R_L$ ), which is expressed by the following relationship [19].

$$R_L = 1/(1+bCo)$$
 (4)

Where  $C_0$  is initial metal ion concentration. The value of  $R_L$  indicated the type of Langmuir isotherm to be irreversible ( $R_L$ =0), linear ( $R_L$ = 1), unfavorable ( $R_L$ > 1), or favorable ( $0 < R_L$  < 1). The  $R_L$  values between 0 and 1 indicate favorable adsorption [19]. The  $R_L$  value in the present investigation was found to be 0.0036 - 0.0594 indicating that the adsorption of the metal ion onto our clay is favorable.

Langmuir and Freundlich adsorption constants and correlation coefficients ( $R^2$ ) are presented in Table 2. The value of the regression coefficient ( $R^2$ ) of this model is closer to 1 than that obtained for the Freundlich isotherm. This shows Langmuir adsorption isotherm was the better model for the metal ions adsorption onto clay with  $R^2$  of 0.9998.

## F). Freundlich Isotherm

The freundlich isotherm unlike the Langmuir isotherm assumes that adsorption takes place on a heterogeneous surface which involves a multilayer adsorption of metal ions [18]. The linear form of the freundlich equation is given in Eq. (4).

$$lnqe = lnKf + [1/n]lnCe$$
(4)

Where *n* is a dimensionless constant describing the adsorption intensity and Kf (L/g) is the freundlich isotherm constant describing the adsorption capacity of the adsorbent. This isotherm was confirmed by the plot of *lnge* against *lnCe* 

shown in Fig. 9 and Fig. 10. The constants *n* and Kf were obtained from the slope and intercept respectively. The freundlich isotherm parameters are presented in Table 2. A value of *n* above unity indicates a favourable adsorption [18]. Again a favourable adsorption was obtained between  $Zn^{2+}$  and  $Cd^{2+}$  ions and our clay.

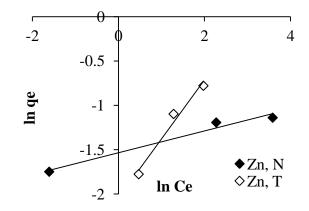


Fig. 9. Freundlich isotherm for adsorption of  $Zn^{2+}$  ions on natural (Zn,N) and treated (Zn, T) clay

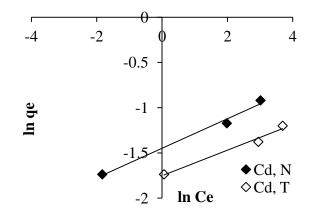


Fig. 10. Freundlich isotherm for adsorption of  $Zn^{2+} {\rm ions}$  on natural (Cd,N) and treated (Cd, T) clay

The n value indicates the degree of nonlinearity between solution concentration and adsorption as follows: if n = 1, then adsorption is linear; if n < 1, then adsorption is a chemical process; if n > 1, then adsorption is a physical process. The n value in Freundlich equation was found to be 1.5–8.12, (Table 2). The situation n > 1 is most common and may be due to a distribution of surface sites or any factor that causes a decrease in adsorbent adsorbate interaction with increasing surface density and the values of n within the range of 1-10 represent good adsorption [19]. Increasingly large Kf value indicates greater adsorption capacity. 1/n is a function of the strength of the used absorbent material. Value of 1/n high, showed adsorption bond is weak. When 1/n > 1, the absorption coefficient increases with increasing concentration of the solution led to an increase in hydrophobic surface characteristics after monolayer. When the value of 1/n<0, Kf decreases with concentration [20]. In the present study, since

n lies between 1 and 10 it indicates the physical adsorption of metal ions onto clay.

# **IV. CONCLUSION**

The batch adsorption of  $Zn^{2+}$  and  $Cd^{2+}$  ions onto Kamenica's (Kosovo) clay showed that the clay can be used as adsorbent for removal of these ions. Since clay is freely abundant, locally available, low-cost adsorbent and has a considerable high adsorption capacity, it may be treated as economically viable for removal of metal ions from water Adsorption parameters such as initial metal ion concentration and contact time were useful in the description of the adsorption process. In both cases, linear plots were obtained, which reveal the applicability of these isotherms on the ongoing adsorption process.

The  $R_L$  value in the present investigation was less than one, indicating that the adsorption of the metal ions onto our clay is favorable. In treatment with clay, the removal of metal ions from sample is high whereby the percentage of removal is more than 90 percent of the initial concentration.

## REFERENCES

- [1]. E. Eren, Removal of lead ions by Unye (Turkey) bentonite in iron and magnesium oxide-coated forms, Journal of Hazardeous Materials, 165, (2009), 63-70.
- [2]. P. Pitter, Hydrochemie, Vydavatelsvi VSCHT, Praha, 2009.
- [3]. F. Fu, Q. Wang, Removal of heavy metal ions from wastewater: A review, Journal of Environmental Management 92, (2011), 407-418.
- [4]. L. Zhi-Rong, Z. Shao-Qi, Adsorbtion of copper and nickel on Na- bentonite, Process Safety and Environmental Protection, 88(1), (2010), 62-66.
- [5]. R. Vinodh, R. Padmavathi, D. Sangeetha, Separation of heavy metas from water samples using anion exchange polymers by adsorbtion process, Desalination, 267, (2011), 267–276.
- [6]. F. Ghomri, A. Lahsini, A. Laajeb, A. Addaou, The removal of heavy metal ions (cooper, zinc, nickel and cobalt) by natural bentonite, Larhyss Journal, 12, (2013), 37-54
- [7]. S. Melichova, L. Hromada, Adsorbtion of Pb<sup>2+</sup> and Cu<sup>2+</sup> ions from aqueous solutios on naturale bentonite, Polish Journal of Environmental Studies, 22(2), (2013), 457-464.
- [8]. D. Xu, X. L. Tan, C.L. Chen, X.K. Wang, Adsorption of Pb(II) from aqueous solution to MX-80 bent: Eff ect of pH, ionic strength, foreign ionsand temperature, Applied Clay Science, 41(1-2), (2008), 37-46.
- [9]. O. Khazali, R. Abu-El-Halawa, K. Al-Sou'od, Removal of copper (II) from aqueous solution by Jordanian pottery materials, Journal of Hazardeous Materials, 139(1), (2007), 67–71.
- [10]. M. H. Al-Qunaibit, W. K. Mekhemer, A. A.Zaghloul, The adsorption of Cu(II) ions onto bentonite-a kinetic study, Journal of Colloid and Interface Science, 283, (2005), 316– 321.
- [11]. R. Donat, A. Akdogan, E. Erden, H. Cetisli, Thermodynamics of Pb<sup>2+</sup> and Ni<sup>2+</sup> adsorption onto natural bentonite from aqueous solutions, Journal of Colloid and Interface Science, 286, (2005), 43–52.
- [12]. O. Yaruza, Y. Altunkaynaklo, F. Guzel, Removal of copper, nickel, cobalt and manganese from aqueous solution by kaolinite. Water Research, 37, (2003), 948–952.

- [13]. M. Visa and A. Duta, Adsorbtion of cadmium and copper compoudns on a mixture FA:TiO<sub>2</sub>, Revue Roumaine de Chimie, 55(3), (2010), 167-173.
- [14]. K. Steve, T. Erika, T. Reynold, and M. Paul, Activated carbon: a unit operations and processes of activated carbon, Environmental Engineering, 25, (1998), 350–749.
- [15]. C. Ng, J. N. Losso, W. E. Marshall, and R. M. Rao, Freundlich adsorption isotherms of agricultural by-productbased powdered activated carbons in a geosmin-water system, Bioresource Technology, 85(2), (2002), 131–135.
- [16]. R. Vimalar and N. Das, "Biosorption of cadmium and lead from aqueous solution using mushrooms: a comparative study", Journal of Hazardeous Materials, 168, (2009), 376-382.
- [17]. Dawodu F. A, Akpomie G. K, and Abuh M. A, Batch sorption of Lead(II) from aqueous stream by "Ekulu" clayequilibrium, kinetic and thermodynamic studies, International Journal of multidisciplinary sciences and engineering, 3(10), (2012), 32-37.
- [18]. K. Kadirvelu and C. Namasivayam, Utilization of various agricultural waste for activated carbon preparation and application, for the removal of dyes and metal ions from aqueous solutions, Environmental Technology, 21(10), (2000), 1091-1097.
- [19]. M. B. Desta, Batch Sorption Experiments: Langmuir and Freundlich Isotherm Studies for the Adsorption of Textile Metal Ions onto Teff Straw (Eragrostis tef ) Agricultural Waste, Journal of Thermodynamics, 2013 (2013) 6.
- [20]. M. G. B. H. Ismail, Ch. N. Weng, H. A. Rahman, N. A. Zakaria, Freundlich isotherm equilibrium equastions in determining effectiveness a low cost adsorbent to heavy metal removal in wastewater (leachate) at Teluk Kitang Landfill, Pengkalan Chepa, Kelantan, Malaysia, Journal of Geography and Earth Science, 1(1), (2013), 01-08.